USER GUIDE TO FILL THE ONLINE APPLICATION FORM FOR APLAWCET & APPGLCET-2019

The candidates are required to be ready with the **following mandatory** / **optional details** to fill in the appropriate fields before filling the Online Application Form:

The Mandatory / Optional details are as follows:

S.NO	Details Required	Document to be Referred
1	APOnline Transaction Id.	Receipt form from AP Online Centre
	(if payment is being made by cash through	
	APOnline Centre)	
	Credit card or Debit card details	Credit Card / Debit Card/Net Banking
	(If payment is being made through Credit	Account User ID and its password
	card / Debit card/Net Banking)	
2	Qualifying Examination appeared or	Marks memos / Hall Ticket Number
	passed	of Degree / Intermediate / 10 th
	 Hall ticket Number of the Qualifying 	
	Examination	
3	Test Applied for 3-year LLB, 5-year LLB,	Eligibility Criteria
	Postgraduate LLM	
4	Date of Birth, Birth District, Birth State	10 th or Equivalent Certificate
5	Hall Ticket Number of SSC or Equivalent examination Certificate	10 th or Equivalent Certificate
6	Local Status (OU/AU/SVU/ Non-local)	Definition of local / Non-local
7	Income of Parents (Income Up to Rs.1.0	Income certificate issued by MRO
	lakh or	through MeeSeva
	Upto Rs. 2.0 lakhs)	
8	STUDY DETAILS	Study certificates from Class 6 to
		10+2 / degree or diploma / PG
9	Category (SC, ST,BC, etc.) and Application	Caste Certificate issued by the MRO/
	number of the Caste Certificate (in case of	Competent Authority through

	SC/ST/BC only)	MeeSeva
10	Special Category (NCC, PH, Sports, CAP,	The Certificate issued by Competent
	Etc.)	Authority
11	Aadhaar Card details	Aadhaar Card
12	Ration Card Details	Ration Card
13	Passport size photograph	A good quality passport size
		photograph in .jpg or .jpeg of size
		less than 50Kb
14	Signature	signature affixed with a black pen on
		a white paper shall be scanned and
		saved as .jpg or .jpeg of less than
		30КЬ

The following system requirements need to be available to comfortably browse APLAWCET & APPGLCET-2019 official website <u>https://sche.ap.gov.in/lawcet</u>

SYSTEM REQUIREMENTS:

For better viewing of APLAWCET & APPGLCET 2019 website

<u>https://sche.ap.gov.in/lawcet</u> and smooth Application submission through ONLINE mode, the candidates are hereby informed that the following computer system

Requirements are most desirable:

- Browsers such as Google Chrome / Mozilla Firefox 3.6 and above /Internet Explorer 6.0 and above
- Screen Resolution: 600x800
- Adobe Acrobat Reader 8.0 and above
- Disable the pop-up blocks and uninstall all the Script blockers.

APLAWCET & APPGLCET 2019 - FEE PAYMENT AND ONLINE APPLICATION FORM FILLING FLOWCHART

VISIT www.sche.ap.gov.in/lawcet & Click "APPLY ONLINE"

Payment of Registration Fee Mode of Payment (Any of the 2 Modes)

AP ONLINE by cash	Debit Card / Credit Card/
	Net Banking
1. Choose your nearest APOnline centre.	1. If you choose the payment using Debit card
2. Visit any of the above centers with the	/Credit card /Net Banking mode, go through
following mandatory details like:	the Instruction booklet carefully and be ready
a. Hall Ticket number of the Qualifying	with all the required details for ONLINE
Examination	SUBMISSION.
b. Name of the Candidate	2. Click on "MAKE PAYMENT" button and
c. Father"s Name	proceed by filling the required details
d. Date of Birth.	
e. Mobile number	
f. Stream applying for 3-year LLB / 5-year	
LLB / Postgraduate LLM	
You will receive a receipt for the Registration	You will be redirected to the Payment
fee paid containing a Payment Id. from the	Gateway site.
Payment center.	Note: During the Payment process, don't
	click on Back /Refresh buttons or don't
	close the Browser page abruptly.
Visit https://sche.ap.gov.in/lawcet along with the	After your Payment is successful "Payment
receipt form.	Id."will appear on the screen. Note down the
With the receipt form details and click on the	"Payment Id." Then proceed with the
"Application Form" button.	"Application Form" filling
	Process.

On your Internet Browser, type the website address <u>https://sche.ap.gov.in/lawcet</u> Press **Enter,** The following screen is displayed on the computer screen.

٩		(Conducte	AP LAN	AW & PG LAV	V Common En	rance Test		of APSCHE)		
Home	About Us	Instruction Booklet	Important dates	Notification	User Guide	Corrections	Mock Test	Contact Us		
option	oy providing yo		message "Paymen bank account in 5 w STEP - 1 Fee Pay	t Details Not orking days. ment our Payment Sta ication (only aft	Found" , candid atus xer Fee Payment)	ate is request	ed to go for a		Know Your Payment SI I the amount for the fa	
Infor	mation									
+)	NCC Merit Li	st			+)	Sports & Game	s Merit List			
	CAP Merit Lis	t			٠	List of Sports &	Games			
~										
*)	Local status	of students migrated f	rom Telangana to Al	>						

There are 4 **Steps** in filing the APLAWCET/APPGLCET online application.

Step-1: Fee Payment: Candidate can make Online Fee Payment through this option.

- Step-2: Know your payment status: Candidate can check Success/Failure status of Fee Payment
- Step-3: Fill Application: After fee payment either by cash at APOnline Center or by money transfer by Debit/Credit/Net Banking modes, candidate should fill in the Application through this option.
- Step-4: Print Application Form: After application form submission, candidate can print the submitted form.

Step 1: Select Fee Payment Tab as shown in the screen below.

~ ~ ~		Skip Heddel								
(Conduct			AP LAV L d by SRI KRISHNA	AW & PG LAW	Common Ent	of APSCHE)				
Home	About Us	Instruction Booklet	Important dates	Notification	User Guide	Corrections	Mock Test	Contact Us		
option by	providing yo		message "Payment	t Details Not F orking days.	Found" , candid tus er Fee Payment)	ate is requeste	ed to go for a		sing Know Your Payment Status : and the amount for the failure	

After clicking on **Fee Payment** Tab, a fee payment webpage will be displayed as shown in the screen

	AP LAWCET & AP PGLCET 2019 Law & rg Law Common Entrance Test d by Sir KEISHADDYAARDA UNIVERSITY, ANANTHAPDRAAU on behalf of APSCHE)	
Home About Us Instruction Booklet	d by ski kkishnadevakata universitit, ananinarukamu on bendir of Arsche j Important dates Notification User Guide Corrections Mock Test Contact Us	ಕ್ಷೇತ ಅನ್ನಂದಂತ
ee Payment for AP LAWCET & AP PGLC	ET - 2019	
Qualifying Exam HallTicket Number * :	12345678	
Candidate's Name * :	Kumar	
Date of Birth * (as per SSC or Equivalent) :	01/01/1995	
Mobile Number * :	9704600701	
Mobile Number Mentioned Above Is My * :	🖲 Self 💿 Father 💿 Mother 💿 Relative	
Alternate Mobile Number :	Enter Alternate Mobile Number	
E-Mail ID * :	satishkumar.sarella@aptonline.in	
Stream * :	LAWCET 3 YEARS (ENTRANCE TEST FOR ADMISSION INTO THREE YEAR BL/LLB COURSE)	
	LAWCET 5 YEARS (ENTRANCE TEST FOR ADMISSION INTO FIVE YEAR BL/LLB COURSE)	
	PGLCET (ENTRANCE TEST FOR ADMISSION INTO TWO YEAR LLM/ML COURSE)	
Fee Amount :	Rs. 750.00/-	
Processing Fee (Including Taxes) :	Rs. 29.50/-	
Total Amount :	Rs. 779.50/-	
	incater synen.	
	he website gets disconnected before payment receipt generation, kindly compulsory check you riding your details. If you get message "Payment Details Not Found" , candidate is requested to :	
	will be refunded to their debited bank account in 5 working days.	jo tot a tresh payn
Copyrights APSCHE - 2019 All Rights reserved.	Declared & David	loped by APOnin

Fill in ALL the mandatory details given in the web page. The details are Qualifying Examination Hall Ticket No., Candidate's Name, Date of Birth, Mobile Number, Mobile No Mentioned above belongs to Self or Father or Mother or Relative, Alternate Mobile Number, E-Mail ID, Stream PGLCET (admission into LLM) or LAWCET (admission into 5-year LLB) or LAWCET (admission into 3-year LLB), Fee Amount (FROZEN) (will be populated automatically based on the stream selected by the candidate).

Fee Amount for 3-YEAR or 5-YEAR BL/LLB Processing Fee	: Rs 750 : Rs 29.50
Total Fee	: Rs 779.50
Fee Amount for Post Graduate LLM/ML	: Rs 850
Processing Fee	: Rs 29.50
Total Fee	: Rs 879.50

After filling the mandatory details click on **Initiate Payment** button, the control will lead you to the AP Online PAYMENT GATEWAY where you can select the mode of payment credit card or debit card or net banking as shown in the screen below.

Candidate's Name :	KUMAR	
Total Amount (Including Fee Payment Charg	es): Rs.903.10/-	
Payment Type :	Net Banking (SBI / HDFC)	
	Net Banking	
	Credit Card	
	Debit Card	
	Pay Now	

Note: The candidate can use VISA or MASTERCARD or MAESTRO type Debit card issued by any Bank.

After the relevant **Card Type** logo is selected by the candidate, click on the button **"Make Payment"** and the control will automatically take you to the **BANK PAYMENT GATEWAY** screen.

(NOTE: During the Payment processes, DO NOT double click on buttons or click on Back / Refresh buttons or DONOT closes the Browser web page abruptly; instead maintain patience as prompted on the screen).

Clicking on **Credit Card** button, the following page will be displayed, fill in all the credit card details and click on **Pay** button as shown in the screen below.

					secure.aponline.gov.in
Order No. : EBS1303539B11127				Total	Amount : INR 903.1
Test Mode	SAVED CARDS	NEW CARD 🔸		CUSTOMER CONTACT	DETAILS
111111	111111111		VISA	Email Id Card Number	satishkumar.sarella@aptonline.in 9704600701
09 /	19 Expiry Date		123	PAYMENT SUMMARY	INR 903.1
Test				Total	INR 903.1
Ma	ke Payment		Go Back		
Pay Using Credit & D	Master Card	Dimens Club			
This is a source point Find the a source point Find the associated point	mt gateway using 256-bit SSL encryp Payment Service Provider ment Services.				

Alternatively, the payment can be made through Net Banking also.

The confirmation of successful payment of Registration Fee is shown with the "Transaction is successful" message along with Payment ID.

		(Conducte	AP LAV	AW & PG LAV	Common En	trance Test		of APSCHE)	(
Home	About Us	Instruction Booklet	Important dates	Notification	User Guide	Corrections	Mock Test	Contact Us			
Payment	Success for	AP LAWCET & AP P	GLCET - 2019								
			Ye	our Payme	ent done S	uccessfull	У				
			Yo	ur Payme	nt ID : P29	10000222	4				
	No	te : Please not	e the above	mentione	d Paymen	t ID for all	your futu	ге соггезро	ondence		
				Proc	eed to Fill Applica	tion					
© Copyright	S APSCHE - 20	19 All Rights reserved.						Designed	& Developed	⊳ AP⊙nli	ne

Note: Preserve Payment reference ID (after payment) for future correspondence.

Candidate has two options either to proceed to fill in the application immediately or at a later date [** Refer to last dates]. Click on "**Proceed to Fill Application**" to fill the application immediately and you will be taken to the Application screen as described in step 3. If you choose another day to fill the application, simply close the window and in such case you need to start from step3.

In a rare case, if the amount is deducted from your account and message of "Transaction is successful" or the payment ID is not displayed, wait for few hours and check your payment status as described in step 2.

Otherwise pay the registration fee again as in step 1. The amount deducted from your account made in the first attempt will be refunded or rolled back into your account.

Step 2: The candidate can also check the status of payment made through this option.

Click on **Know Your Payment Status** tab for checking the status of the payment as shown in the below screen.

4	A REAL	(Conducte	AP LAV	AW & PG LAW	Common En	trance Test		of APSCHE)		
Home	About Us	Instruction Booklet	Important dates	Notification	User Guide	Corrections	Mock Test	Contact Us		
option b	y providing yo		message "Payment	t Details Not I prking days. nent ur Payment Sta cation (only aft	Found" , candid atus er Fee Payment)	ate is requesto	ed to go for a		ng Know Your Payment : and the amount for the l	
Inform	nation									
+	NCC Merit Lis	st			+)	Sports & Game	s Merit List			
-+0	CAP Merit Lis	t			۰	List of Sports &	Games			
	Local status	of students migrated fr	om Telangana to AP	0						
•	Local Status									


After clicking on **Know Your Payment Status** Tab, the following page will be displayed. Furnish the same hall ticket number and mobile number as given in step 1 and click on **Check Payment Status** button as shown in the screen below.

			(Conducte	AP LAV	AW & PG LAW	Common En				
	Home	About Us	Instruction Booklet	Important dates	Notification	User Guide	Corrections	Mock Test	Contact Us	
K		-	Status for AP LAWC		- 2019 ile Number •					
	123	345678		97	04600701	eck Payment State	15			

After clicking on **Check Payment Status** button, the following success/Failure page will be displayed as shown in the screen below.

	A CONTRACTOR	(Condu		LAW & PG LAW C	ommon Entre	ince Test		of APSCHE)	(m)
Home	About Us	Instruction Bookle	t Important da	tes Notification	User Guide	Corrections	Mock Test	Contact Us		
	ifying Examina 345678	tion Hall Ticket No *			Payment Status					
				9704600701			Status SUCCESS			

Step 3: The candidate can start filling the application by selecting the tab "Fill Application (only after fee payment)" as shown in the screen below.



Fill in the details of payment reference ID, Qualifying examination Hall ticket number, mobile number and date of birth and click on **Proceed to fill application**.

		AWCET & AP P LAW & PG LAW Common E SHNADEVARAYA UNIVERSITY, A	ntrance Test	of APSCHE)	
Home About U	s Instruction Booklet Important d	ates Notification User Guide	Corrections Mock Test	Contact Us	
	ve not paid the fee yet, please (Click Here for AP LAWCET & AP PGLCET - 20'				
Payment Reference P29100002224	e ID • Qualifying Ex:		le Number * 14600701 ation	Date of Birth * (dd/mm/yyyy) 01/01/1995	

In the application form, the fields marked with "*" symbol are MANDATORY which cannot be left blank without providing information. The details provided during the Registration Fee payment are frozen and cannot be edited.

Home About Us Instruction Bool	klet Important dates Notification User Guide	Corrections M	lock Test Contact Us
	t, please (Click Here) and pay the fee first.		
pplication Form for AP LAWCET &	AP PGLCET - 2019		
Payment Reference ID •	Qualifying Examination Hall Ticket No * Mobile N	lumber *	Date of Birth * (dd/mm/yyyy)
P29100002224	12345678 970460	00701	01/01/1995
1. Candidate Details			
Candidate's Name *	Father's Name *		Mother's Name *
	ENTER FATHER'S NAME		ENTER MOTHER'S NAME
(as per SSC or Equivalent Records)	(as per SSC or Equivalent Records)		(as per SSC or Equivalent Records)
Date of Birth * (dd/mm/yyyy)	Gender *		Aadhaar Card Number *
01/01/1995	🔘 Male 🔘 Female 🔍 Trans	gender	Enter Aadhaar Card Number
Birth District *	Birth State *		Ration Card Number
Select	▼Select	*	Enter Ration Card Number
Below One Lakh O Above one Law	akh and Below Two Lakhs 💿 More than Two Lakhs		ificate Number
Category *			
○ OC ○ BC ○ BC_A ○ BC	_B BC_C BC_D BC_E SC ST	Caste Certifi	icate Number
		Enter Caste	e Certificate Number
Special Reservation Category			
National Cadet Corps (NCC)			
Children of Armed Personnel (CAP)			
Sports & Games			
PH (Physically Handicapped)			
VH (Visually Handicapped)			
HI (Hearing Impaired)			
,			
 OH (Orthopedically Handicapped) 			

Name as in Bank Account	Account Number		IFSC Code
Enter Name as in Bank Account	Enter Account Numbe	20	Enter IFSC Code
2. Address			
House No. (or) C/O •	Village / Street / Local	ity •	Mandal / Town / City *
Enter House No.(or) C/O	Enter Village / Street	/ Locality	Enter Mandal / Town / City
District *	State *		Pin Code *
Enter District	Enter State		Enter Pin Code
Mobile Number *	Alternate Mobile Num	ber	Telephone Number (Landline)
8919623267	Enter Alternate Mobil	le Number	Enter TelePhone Number (Landline)
E-Mail Id *	_		
s@gmail.com			
3. Qualifying Examination			
Type of the Exam *		Major Group Subjects of t	he Qualifying Exam *
BA		Enter Major Group Subje	ct-1
всом		Enter Major Group Subje	ct-2
BSC		Enter Major Group Subje	ct-3
BBA		Hall Ticket No of the Qua	lifying Examination *
BBM		123456789	
BCA		Year of App. / Passing the	Qualifying Exam *
		Select	¥
BE/B.TECH		Medium of Instruction at	Qualifying Exam *
BPHARMACY		🖲 English 🛛 Telug	gu 🔘 Urdu 🔘 Others
DO YOU POSSESS PG DEGREE ALSO	VES 🖲 NO		
SSC or Equivalent (10th Class) *			
Urban SSC Hall Ticket No	Month	of Passing *	Year of Passing *
Rural Enter SSC Hall Ticket	NoSe	lect v	Select v
Intermediate or Equivalent (10+2) *			
Intermediate Hall Tick	et No * Month	of Passing *	Year of Passing *
Rural Enter Intermediate H	all Ticket NoSe	lect 🔻	Select 🔻
Place of Study			
Class - 9 * Place / V	/illage *	School Name / Institute N	lame *
Select	Place / Village	Enter School Name / Inst	itute Name
Class - 10 * Place / V	/illage *	School Name / Institute N	lame*
Select	Place / Village	Enter School Name / Inst	itute Name
Inter 1st Year * Place / V	/illage *	School Name / Institute N	lame *
Select T	Place / Village	Enter School Name / Inst	itute Name
Inter 2nd Year * Place / V	/illage *	School Name / Institute N	lame *
Select	Place / Village	Enter School Name / Inst	itute Name
Degree 1st Year * Place / V	/illage *	School Name / Institute N	lame *
Select V Enter F	Place / Village	Enter School Name / Inst	itute Name

Select v	Enter Place / Village	Enter School Name / Institute Name	
egree 3rd Year *			
	Place / Village *	School Name / Institute Name *	
-Select-	Enter Place / Village	Enter School Name / Institute Name	
ocal Area *			
Details of Common Entrance Te	st		Photo & Signature *
Details of Common Entrance Te	st		Photo & Signature *
ream / Entrance Exam *			
PGLCET (ENTRANCE TEST FOR ADMISSIO	N INTO TWO YEAR LLM/ML COURSE)		
est Centre Preferences			
eference 1 *			
Select v			Photo (<50kb jpg, jpeg)
eference 2 *			Choose File No file chosen
Select v			
e you appearing for Ed.CET also on the	same date :* 💿 YES	NO	Aris Gal
			Signature (<30kb jpg, jpeg)
			Choose File No file chosen
I have carefully gone through the	e instruction Booklet and I am conversant wi	th the instructions. I shall abide by the eligibility of	conditions and other regulations to be
satisfied for appearing at the en	trance test and admission into any course p	rescribed. Further, I assure that, I will not involve	in any malpractice or illegal activities
in the entrance test. In case, I ha	ve furnished any false information or involv	red in any malpractice or illegal activities, I am liab	ole for punishment as per the existing
		ne and the CONVENER, AP LAWCET & AP PGLCET	- 2019 is not responsible in any way.
Mere appearing for the entrance	examination does not confer any right for m	ne to take admission.	
	Save	Preview / Submit	

Candidates need to fill in the following details in the application form:

1. Candidate Details:

ALEARCEL & ALL VECEL - EVIT ALL EICATION FORM

Candidate's Name *	Father's Name *	Mother's Name *
VINODA	ENTER FATHER'S NAME	ENTER MOTHER'S NAME
(as per SSC or Equivalent Records)	(as per SSC or Equivalent Records)	(as per SSC or Equivalent Records)
Date of Birth * (dd/mm/yyyy)	Gender *	Aadhaar Card Number *
05/05/1989	🔍 Male 🔍 Female 🔍 Transgender	Enter Aadhaar Card Number
Birth District *	Birth State *	Ration Card Number
Birth District *	Birth State *	Ration Card Number

Candidate Name: Name of candidate as entered in fee payment screen will be displayed here and cannot be modified or edited.

Father's Name: The candidate has to enter his / her Father's name as per 10th class records in the provided space in CAPITAL LETTERS.

Mother's Name: The candidate has to enter his / her Mother's name as per 10th class records in the provided space in CAPITAL LETTERS.

Date of Birth: Date of Birth as entered in fee payment screen will be displayed here and cannot be modified or edited.

Gender: Select your Gender among the three options given.

Aadhaar Card Number/Enrollment No.: Enter your Aadhar Card number if not available, enter the Aadhar Enrolment number.

Birth District: Select the Birth District from the drop down with district names of Andhra Pradesh. In case the birth place is in Telangana or other state or other country select the appropriate value from the drop down list.

Birth State: Select your Birth State from the drop down boxes provided.

Ration Card Number: Enter the Ration card number of your family.

Note: Ration Card Details will be auto populated on entering Aadhaar Card Number if the candidate's Ration Card Details are seeded to his/her Aadhar ID.

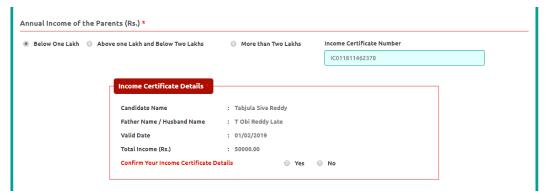
Candidate's Name *		Father's Name *	Mother's Name *
KUMAR		RAVI	RANI
(as per SSC or Equivalent Records)		(as per SSC or Equivalent Records)	(as per SSC or Equivalent Records)
Date of Birth * (dd/mm/yyyy)		Gender *	Aadhaar Card Number *
01/01/1995		🖲 Male 🔘 Female 💿 Transgender	508348284655
Birth District *		Birth State *	Ration Card Number
ANANTAPUR	•	ANDHRA PRADESH 🔻	WAP068102300352
	tion Card Details	: Sammeta Sivakanyanagaraju	
R	tion Card Number	: WAP068102300352	
	onfirm Your Ration Ca	rd Details 🛛 Yes 🔍 No	

Select **Yes** or **No** to confirm the details populated by the application system as shown in the screen above.

If the candidate's Ration Card Details are not seeded to his/her Aadhar ID, candidate should enter the Ration Card Details manually.

Annual Income of the Parents (in Rs.): Select the any one of the three options provided as given below regarding the "Annual Income of the Parents (Rs.):" A valid income certificate issued by competent authority through MeeSeva and its number shall be entered.

Note: Annual Income of the Parents will be auto populated on entering Income Certificate Number. Select Yes or No to confirm the details populated by the application system as shown in the screen below.



If the candidate's **Annual Income of the Parents** are not auto populated on entering **Income Certificate Number**, candidate should enter the **Income Certificate Number** manually.

Caste Category: Click on the relevant option of your caste category as per the Caste certificate. Enter the caste certificate number issued by the competent authority through MeeSeva in case your caste category is other than OC.

Do you belong to the community: Select **KAPU** / **BALIJA** / **TELAGA** / **ONTARI** / **NONE** from the dropdown list if you belong to any one of the economically weaker communities other than BC/SC/ST?



Note: **Caste Certificate Details** will be auto populated on entering **Caste Certificate Number**. Select **Yes** or **No** to confirm the details populated by the application system as shown in the screen below.



If the candidate's **Caste Certificate Details** are not auto populated on entering **Caste Certificate Number**, candidate should enter the **Caste Certificate Number** manually.

Special Reservation Category: Reservations are provided for candidates with NCC, CAP, and Sports & Games categories also. Select the applicable categories for which supportive certificates are available and should be provided as shown in the screen below.

National Cadet Corps (NCC): Enter NCC Merit Number and upload certificate in .PDF Children of Armed Personnel (CAP): Enter CAP Merit Number and upload certificate in .PDF Sports & Games: Enter Sports & Games Merit Number and upload certificate in .PDF

Special Reservation Category			
National Cadet Corps (NCC)	01	View	Delete
Children of Armed Personnel (CAP)	02	View	Delete
✓ Sports & Games	03	View	Delete

Physically Handicapped:

In case of PH, the medical board certificate issued through SADAREM shall be entered.

Note: If the candidate is Physically Handicapped, select the type of disability [Visually impaired (VH) Hearing Impaired (HI), Physically/orthopedically disabled (OH)] check box and enter Sadarem Number.

Sadarem Certificate Details will be auto populated on entering Sadarem Number. Select Yes or No to confirm the details populated by the application system as shown in the screen below. If the candidate's Sadarem Certificate Details are not auto populated on entering Sadarem Number, candidate should enter the Sadarem Number manually.

/H (Visually Handicapped)	Do You Require Scribe?
Hearing Impaired)	Yes No
Orthopedically Handicapped)	Sadarem Number (17 Digits) +
(or chopedically Handicapped)	12172250200225020
Sadarem Certi	
Sadarem Certi Candidate Name	ficate Details
	ficate Details
Candidate Name	Ficate Ostalls

Minority/ **Non-Minority:** If the candidate belongs to any of the minority communities such as Muslim, Christian, Buddhist, Sikh, Jain, Zoroastrian or other minority, click on Minority button and select the applicable minority. Otherwise, if the candidate does not belong to a Minority community, then the Non-Minority option has to be clicked.

nority / Non-Minority *						
Non-Minority	Minority					
Minority *						

Candidate Bank Details: Candidate should enter his/her bank details like Name of the Accountholder, Account No and IFSC Code. This data is required for mainly scholarship remittance if applicable.

Candidate Bank Details		
Name as in Bank Account	Account Number	IFSC Code
Andhra Bank	124521573157315	ANDB1234

2. Address:

Candidate should enter his/her Present/Permanent address with the following fields House No or C/O, Village/Street/Locality, Mandal/Town/City, District, State, Pin code, Mobile No & Email ID as shown in the screen below.

House No. (or) C/O *	Village / Street / Locality *	Mandal / Town / City *
Enter House No.(or) C/O	Enter Village / Street / Locality	Enter Mandal / Town / City
District *	State *	Pin Code *
Enter District	Enter State	Enter Pin Code
Mobile Number *	Alternate Mobile Number	Telephone Number (Landline)
9502584654	Enter Alternate Mobile Number	Enter TelePhone Number (Landline)
E-Mail Id *		
VINODA.M@TCS.COM		

House No. (Or) C/O: Candidate should enter his/her House Number.

Village/Street /Locality: Candidate should enter his/her Street Number or Locality Number or Village Name.

Mandal/Town/City: Candidate should enter his/her Mandal Name or Town Name or City Name.

District: Candidate should enter his / her District Name.

State: Candidate should enter his/her State Name.

Pin Code: Candidate should enter his/her State Pin Code Number.

Mobile Number, Alternate Mobile Number and Telephone Number: Candidate should enter his/her Mobile Number, Alternate Mobile Number and Telephone Number.

Email Id: Candidate should enter his/her Email ID.

3. Qualifying Examination:

3 Year LL.B Course: The Candidates for 3 year LL.B. should have passed any Graduate Degree (10+2+3 pattern) of a recognized University with 45% of aggregate marks or any other examination recognized as equivalent by the Universities concerned. If any candidate secured less than 45% in graduation he should have passed any additional graduate or postgraduate degree with 45% aggregate marks.

5 Year LL.B. Course: The Candidates for 5year LL.B. should have passed two year Intermediate Examination (10+2 pattern) with 45% of aggregate marks or any other examination recognized as equivalent by the University concerned or the Board of Intermediate Education, A.P.

Note: There is a relaxation of 5% of marks in the above qualifying examinations for 3year/5year Law course in favour of the candidates belonging to SC/ST and relaxation of 3% of marks for candidates belonging to other backward classes.

2 Year LL.M. Course: Candidates holding LL.B./B.L. degree on the date of application and candidates who have appeared/appearing for LL.B./B.L. Final year examination are also eligible. A candidate appearing for LLB/BL degree examinations may take the AP PGLCET in anticipation of results. However the candidate shall have passed the qualifying examination with 50% marks in aggregate (for OC/BC) and 45% marks in aggregate (for SC/ST) at the time of counseling.

3. Qualifying Examination						
Type of the Exam *	Major Group Subjects of the Qualifying Exam *					
BA	Economics					
⊜ всом	History					
⊖ BSC	Sociology					
BBA	Hall Ticket No of the Qualifying Examination *					
ВВМ	123456789					
BCA	Year of App. / Passing the Qualifying Exam *					
◎ BE/B.TECH	Medium of Instruction at Qualifying Exam *					
BPHARMACY	🖲 English 🔘 Telugu 🔘 Urdu 🔘 Others					
DO YOU POSSESS PG DEGREE ALSO 💿 YES 🖲 NO						

Select the appropriate type of qualifying examination and also enter the names of the major group subjects (other than language subjects). Also mention whether you are also a postgraduate by selecting yes or no buttons.

Enter the hall ticket number of the qualifying examination (Intermediate or degree or LLB as applicable) and the year of passing the qualifying examination / appearing for the final year of qualifying examination.

Medium of Instruction at Qualifying Exam: Enter the medium of instruction at the qualifying examination (Intermediate or degree or LLB as applicable).

SSC or Equivalent (10th Class): Candidate should select Urban or Rural location where he pursued his 10th class study, Enter the SSC (10th class) or Equivalent Hall Ticket No., Month of Passing and Year of Passing.

On entering SSC Hall Ticket No, Month of Passing & Year of passing, Candidate details will be populated as shown in the screen below.

Urban	SSC Hall Ticket No *	Month of Passing *	Year of Passing *	
Rural	0410023	March	▼ 2004	Y
		_		
	SSC Education Deta	ils		7
	Candidate Name	: NARIKE PENCHALA PRASAD		
	Father Name	: YERRAIAH		
	Date of Birth	: 080888		
	School Name	: Z P P HIGH SCHOOL KALUVOYA		
	District	: NELLORE		

Intermediate or Equivalent (10+2):Candidate should select Urban or Rural location where he pursued his 10+2 classes of study Enter the Intermediate / 10+2 or Equivalent Hall Ticket No., Month of Passing and Year of Passing.

Places of Study: The candidate has to select the district name from the drop down values related to his study for each of Class-6 to Intermediate II year / equivalent, Degree or Diploma and / or PG However, if a candidate has studied in a state other

than Andhra Pradesh or Telangana, then select OTHER STATE. If studied outside India, select OTHER COUNTRY.

Class - 9 *		Place / Village *	School Name / Institute Name *
ANANTAPUR	•	Hindupur	Nirmal High School
Class - 10 *		Place / Village *	School Name / Institute Name*
ANANTAPUR	•	Hindupur	Nirmal High School
Inter 1st Year *		Place / Village *	School Name / Institute Name *
ANANTAPUR	•	Hindupur	Indian Junior College
Inter 2nd Year *		Place / Village *	School Name / Institute Name *
ANANTAPUR	•	Hindupur	Indian Junior College
Degree 1st Year *		Place / Village *	School Name / Institute Name *
ANANTAPUR	•	Hindupur	Vani Degree College
Degree 2nd Year *		Place / Village *	School Name / Institute Name *
ANANTAPUR	•	Hindupur	Vani Degree College
Degree 3rd Year *		Place / Village *	School Name / Institute Name *
ANANTAPUR	*	Hindupur	Vani Degree College

Local Area: Based on the places of study during the preceding 7 years of the qualifying examination, local area is decided.

- The part of the State comprising the districts of Srikakulam, Vizianagaram, Visakhapatnam, East Godavari, West Godavari, Krishna, Guntur and Prakasam shall be regarded as the **AU** Local Area
- The part of the State Comprising the districts of Anantapur, Kurnool, Chittoor, Cuddapah and Nellore shall be regarded as the **SVU** Local Area
- If the places of study fall in districts of Telangana State, it shall be regarded as **OU** local area.
- Candidates who studied for more than 4 years in other states of India and whose parents are residing in State of Andhra Pradesh or Telangana for a period of 10 years or whose parents are employed in State or Central or quasi Government organizations at the time of applying for the CET shall be considered as **Non Local**
- Candidates who have completely studied in other states of India (other than AP and Telangana) and whose parents are not residents of Andhra Pradesh or Telangana will come under the category of **Other State.** Their admission into the colleges is subject to the orders in vogue at the time of admission.
- However, these credentials will be verified based on the certificates produced at the time of admission.

4. Details of Common Entrance Test

PGLCET (ENTRANCE TEST FOR ADMISSION INTO TWO YEAR LLM/ML COURSE)	
Test Centre Preferences	
Preference 1 *	
Select	Photo (<50kb jpg, jpeg)
Preference 2 *	Choose File No file chosen
Select V	
	Aris Galac
	Signature (<30kb jpg, jpeg) Choose File No file chosen
I have carefully gone through the instruction Booklet and I am conversant with the instructions. I shall abide by the elig satisfied for appearing at the entrance test and admission into any course prescribed. Further, I assure that, I will not i in the entrance test. In case, I have furnished any false information or involved in any malpractice or illegal activities, I law. I am responsible for the correctness of the above details filled in by me and the CONVENER, AP LAWCET & AP F Mere appearing for the entrance examination does not confer any right for me to take admission.	Choose File No file chosen bility conditions and other regulations to be nvolve in any malpractice or illegal activities am liable for punishment as per the existing

Stream/Entrance Exam: Stream field options are populated automatically from the data the candidate has chosen or furnished at the time of payment of Registration fee.

- PGLCET (admission into LLM)
- LAWCET (admission into 5-year LLB)
- LAWCET (admission into 3-year LLB)

Test Centre Preference

The APLAWCET / APPGLCET will be conducted in Anantapuramu, Chittoor, Tirupathi,

Kadapa, Kurnool, Nandyal, Nellore, Ongole, Guntur, Vijayawada, Bhimavaram,

Kakinada, Rajamahendravaram, Visakhapatnam, Vizianagaram, and Srikakulam

Candidates are given option to choose two preferences of centres of their choice from the above list.

However, Convener reserves the right to allot candidates to any other center(s) in unavoidable circumstances.

Are you appearing for APEdCET-2019 also?

As APLAWCET / APPGLCET and APEdCET are scheduled on same day this year, and the qualification for admission is same, you are required to submit whether you are appearing for APEdCET also-Yes or No

Photo and Signature:

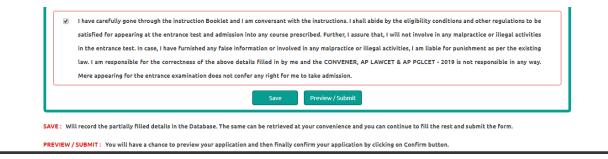
DON'T FORGET to upload your Photograph & Signature. A good quality passport size photograph in .jpg or .jpeg of less than 50Kb and signature signed with a black pen on a white paper shall be scanned and saved as .jpg or .jpeg of less than 30Kb shall be uploaded by clicking on browse button under the photograph and signature panels and selecting the files already kept ready.

Save and Preview/Submit

After furnishing ALL the required data and correct particulars, read the declaration at the end of the page and select the check box if you are done with Online Application Form filling. Then, click on save to save the data.



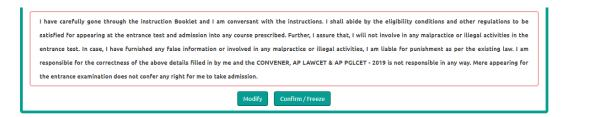
If you are sure of the data entered, you can Preview/submit the online application.



Further, the same will be displayed at the bottom of the page. If all the details are furnished, then the screen will change to the next page after the Submit button is clicked.

Modify and Confirm/Freeze

Once the online application is **Submitted**, two more buttons pop up **MODIFY** and **CONFIRM/FREEZE**.



A click on **Modify** button enables the candidate to re-inspect the entire application to correct any errors or mistakes in the submitted application. **This is only a last chance to rectify the data.**

After the data is modified and saved, the data need to be confirmed by clicking on **CONFIRM/FREEZE** to finally submit the application. The data in the application is frozen and no more editing is allowed.

1. Candidate Details		
Candidate's Name *	Father's Name *	Mother's Name *
KUMAR	Your Application Confirmed Successfully. Please note your Registratio	n number
(as per SSC or Equivalent Records)	for future correspondence 2910000117	SSC or Equivalent Records)
Date of Birth * (dd/mm/yyyy)	Print Application	ar Card Number
01/01/1995		2780323
Birth District *		Card Number

The candidate can print the submitted application through this option.

"Your application is submitted successfully. Please note your Registration Number for further reference".

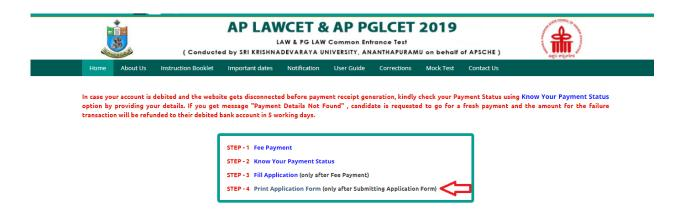
Candidate can take print out of the application by clicking on **Print Application** button which is useful for further correspondence.

Save the **"Filled in Online Application Form**" and take a print out of the **"Filled in Online Application Form" and** should be submitted in the test centre. Use the **Registration number** for future reference.

Carlos and Carlos		LAW & PG LAW CO	emmon l	intrance Test ANANTHAPURAMU on I	ehalf of APS	462.662.66
1. Stream #		: PGLCET (ENTRANCI	E TEST F	OR ADMISSION INTO	TWO YEAR I	LLMML COURSE)
2. (a) Qualifying Examination # (b) Qualifying Exam Hall Ticke (c) Year of App /Passing the Qu (d) Medium of Instruction at Qu (e) Place of Study - Intermediate	alifying Exam alifying Exam	LLB / BL 12345678 2018 English Urban				reserve the Registration Number for all future correspondence. ISTRATION NO.: 2910000117
 (a) Candidate's Name # (b) Fother's Name # (c) Mother's Name # (d) Date of Binth (as per SSC or (e) Birth State, Binth District (f) Gender Local Area (a) Non-Minerity / Minority (b) Minority Category Annual Income of the Parents (B (a) Study Density 		: KUMAR RAJU RANI 01/01/1995 ANDHRA PRADES Male OC AU NA-Minority N.A Below One Lakh	H - KRI	SHNA		<u>Mar</u>
Inter 1st Year	KRISHNA		1		KRISHNA	
	KRISHNA			Inter 2nd Year Degree 2nd Year		
Degree 1st Year Degree 3rd Year	KRISHNA		LLB 14	2nd tear	KRISHNA KRISHNA	
LLB 2nd Year	KRISHNA		LLB 13	t iear	KRISHNA	۱
(b) Place of Study - SSC or Equ (c) SSC Hall Ticket Number & (d) Inter Hall Ticket Number & 9. (a) Address for Correspondence	ivalent Year of Passing Year of Passing	: Urban 5235623456, March 623462346, March 10/B, MARKET STI VIJAYAWADA, KR ANDHRA PRADES	2014 REET, ISHNA,	n		
(b) Contact Telephone Number ((d) Aadhar Card number 10. Test Centre Preferences		9704600701 693702780323	(c) E-M	fail Id : satishkumar.sa	۰.	
	Preference - 1				Preference -	2
BHIMAVARAM 11. (a) Fee particulars - Payment ti (b) Payment Reference Id.	hrough	ONLINE (c	(KAKI) Amoun	VADA t (in Rs.) : 879.50		
4 - These Fields CANNOT be edite convenoraplaweet2019	Sgamil.com Remaining	ten request can be made to t fields can be edited by the s	andidate é	luring the permitted period	. For and detail	
and other regulati involve in any m malpractise or ille	ons to be satisfied fo salpractise or illega agal activities, I am ole for the correctio a anyway.	or appearingst the entran l activities in the entra liable for punishment a	sce test a since test s per the	nd admission into any In case, I have furn existing law	course presci ished any fa	Ill abide by the eligibility conditions ibed. Further, I assure that, I will not lse information or involved in any AWCET & AP PGLCET - 2019 is
Date: 15/05/2019/05:48		d LEFT HAND THU	MB imp	ression of the candids xamination in the Ex	te to be don	e in the presence of the Invigilator
Affix a recent color photograph (3.5 cmX3.5 cm) and get attested by a Gazetted Officer or the Principal of the College where studied (Well in advance BEFORE EXAMINATION)		on the		Left Thumb Imp		aa
Note: 11) ALL the candidates have to submit this form in the Examination Hall to the Envigilator. 2) Candidates are not allowed into the Examination Hall evan if they are LAIE BY A MINUTE. 3) This is computer Generated sheet and does not require the signature of the CONVENER, AF LAWCET & AP FGLCET-3019 Point						

Step 4: The candidate can print the submitted application through this option.

Candidate can take print out of the application by clicking on **Print Application** button which is useful for further correspondence.



After clicking on Print Application Form link from Application tab of AP LAWCET -2019 Home page, the Print Application Form for AP LAWCET-2019 page will be displayed then enter all the mandatory details and click on **Get Application Details** as show in the screen below.

Home About Us Instruction Booklet Important dates Notification User Guide Corrections Mock Test Contact Us

After entering all the mandatory details and clicking on Get Application Details, the print copy of the

AP LAWCET-2019 will be displayed for printing as show in the screen below.

AP LAWCET & AP PGLCET 2019 Live 1 PG LAV Common Infinite Fell (Conducted by SHI INFINADIATAL UNIVERITY, NANTIAP/RAMU on behaft of APICHT) Symme POLICE TRUNKSET EXT PRAIMING/OF TWO TEAK LIAINAL COTINET						
1. Stream # 2. (a) Qualifying Examination # (b) Qualifying Exam Hall Ticke (c) Year of App. Passing the Qu (d) Medium of Instruction at Qu	: No # alifying Exam alifying Exam	: PGLCET (ENTRANC) : LLB / BL : 12345678 : 2018 : English : Urban	E TEST	FOR ADMISSION INTO	,	LLM ML COURSE) treasure the Registration Number for all feature correspondence. ISTRATION NO.: 2910000117
(e) Place of Study - Intermediate 3 (a) Conditionation Name # (b) Patheri Name # (c) Muteri Name # (c) Muteri Name # (c) Muteri Name # (c) Barth State, Birth District (c) State Name (c) Non-Minerity / Minority (c) Munority Category Annual Income of the Parents (c)	Equivalent) ≢	: Urban : KUMAR : RAJU : RANI : OLOLI995 : ANDHRA PRADES : Male : OC : AU : Non-Minority : N.A Below One Lakh	H - KR	ISHNA		
8. (a) Study Details	a.)	. Delow one Laki				1
Inter 1st Year	KRISHNA			nd Year	KRISHNA	
Degree 1st Year	KRISHNA			e 2nd Year	KRISHNA	
Degree 3rd Year LLB 2nd Year	KRISHNA		LLB I	st Year	KRISHNA	
(e) Fixe of Sund- 35C or Equivalent (c) SUC hall These Number & Yater of Panarg (c) SUC hall These Number & Yater of Panarg (c) Address for Consepondents (c) Address for Consepondents (c) Address for Consepondents (c) Address Number (Abbila) (c) Address Number (Abbila) (c) Address Number (Abbila) (c) Address Andress (Abbila) (c) Address (C) Address (C) Abbila (c) Address (C) Abbila) (c) Address (C) Address (C) Abbila (c) Abbila (c) Address (C) Abbila (c) Address (C) Abbila (c) Abbila						
10. Test Centre Preferences	Preference - 1		1		Preference -	,
BHIMAVARAM	Fielelence - 1		KARI	NADA	Presenter -	-
11. (a) Fee particulars - Payment the (b) Payment Reference Id.	urough	: ONLINE (c : P29100002224		nt (in Rs.) : 879.50		
convenoraplawcet2015	Sgamil.com Remaining	fields can be edited by the s	candidate	during the permitted period	. For and detail	
and other regulati involve in any m malpractise or ille	ans to be satisfied for alpractise or illegal agal activities, I am le for the correctio	r appearingst the entran activities in the entra liable for punishment a	nce test ance tes s per th	and admission into any it. In case, I have furn e existing law.	course presci ished any fa	Il abide by the eligibility conditions ibed. Further, I assure that, I will no lse information or involved in any AWCET & AP PGLCET - 2019 in
Date : 13/03/2019 03:48						
	SIGNATURE an	d LEFT HAND THU on the	MB imp day of I	pression of the candida Examination in the Ex	te to be don amination H	e in the presence of the Invigilator all
Affix a recent color photograph (3.5 cmX3.5 cm) and get attested by a Gazetted Officer or the Principal of the College where studied (Well		OF THE CANDIDAT ence of the Invigilator		Left Thumb Imp	ression	
College where studied (Well in advance BEFORE EXAMINATION)						
Note: 1) ALL the candidates 2) Candidates are not a 3) This is computer Ge	llowed into the Exs	mination Hall even if	they as	e LATE BY A MINUT	TE. AP LAWCET	F & AP PGLCET-2019
			Print			